### Slimline Steel Windows & Doors

Material: Steel

Single / Double glazing

Choice of differnt glazing beads

Fixed windows, Inward & Outward Opening Windows and Doors

Choice of handles:

standard in RAL colour, Z-shaped, L-shaped welded handles

Finishes:

- colour powder coating (RAL, matt), rusted, special gold effect

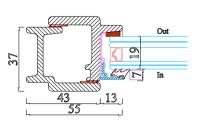
W20 - hot rolled steel

W40- hot rolled steel

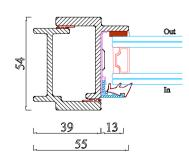
Jansen - hot-dip galvanized steel, thermally isolated profiles

Jansen - Economy, without thermal isolation

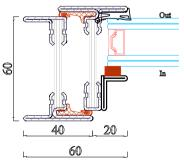




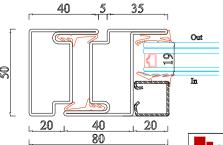












POLISHINTERIOR

www.polishinterior.com

tel: +44 788 740 71 57 +44 203 575 13 51 email: office@polishinterior.

# Slimline Steel Windows & Doors

Material: Steel

Single / Double glazing (up to 21mm)

Choice of differnt glazing beads

Fixed windows, Inward & Outward Opening Windows and Doors Sliding Doors, Pocket Doors, Bi-fold doors

Choice of handles:

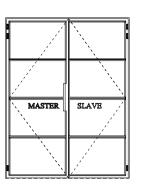
standard in RAL colour, Z-shaped, L-shaped welded handles Finishes:


- colour powder coating (RAL, matt), rusted, special gold effect





### INTERNAL DOUBLE DOOR

















# Slimline SteelWindows & Doors

Material: Steel

Single / Double glazing (up to 21mm)

Choice of differnt glazing beads

Fixed windows, Inward & Outward Opening Windows and Doors

Sliding Doors, Pocket Doors, Bi-fold doors

Choice of handles:

standard in RAL colour, Z-shaped, L-shaped welded handles

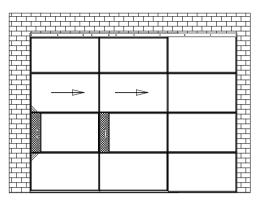
Finishes:

- colour powder coating (RAL, matt), rusted, special gold effect





### INTERNAL SLIDING DOOR











# Slimline Steel Windows & Doors

Material: Steel

Single / Double glazing (up to 21mm)

Choice of differnt glazing beads

Fixed windows, Inward & Outward Opening Windows and Doors

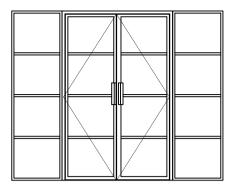
Sliding Doors, Pocket Doors, Bi-fold doors

Choice of handles:

standard in RAL colour, Z-shaped, L-shaped welded handles

Finishes:

- colour powder coating (RAL, matt), rusted, special gold effect



INTERNAL DOUBLE DOORS & FIXED WINDOWS

•		





